

Up lay / Overlay Door Slam Latches, die cast zinc and stainless steel

Izerwaren Order numbers

88.236

Offset Slam Latches

Stainless steel and zinc

Latch for flush and overlay doors. Polished chrome die cast zinc Available in flush, or 1/8, and 3/8 inch offset.

88.2319 SET latch and strike flush 88.231 Latch only 88.232 88.232 strike flush 88.234 strike 1/8"

Latch for flush and overlay doors. Polished chrome die cast zinc Available in flush, with 1/8, and 3/8 inch offset

88.2389 SET: Latch and strike flush

88.236 strike 3/8"

88.238 88.238 latch only 88.239 88.239 strike flush 88.241 88.241 strike 1/8" 88.243 strike 3/8"

88.470 Latch for flush and overlay doors..
88.485 Flush strike (depicted)
88.486 Offset strike ¾" offset (not depicted)

Polished chrome die cast zinc



MINI LATCHES



SET: #88.2319 Latch for flush doors with strike. Polished chrome die cast zinc Base: I I/2" x 2 I/8"; Strike 3/4" x I 1/2". Flush Strike depicted Available in flush, with I/8, and 3/8 inch offset.



SET: #88.2389 Latch and strike for flush doors. Polished chrome die-cast zinc. Base: I 7/8" \times 2 3/4"; Strike 7/8" \times 1 7/8". Available in flush, with 1/8, and 3/8 inch offset.

MEDIUM SIZE LATCHES

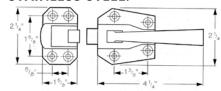


88.470 Latch for flush and overlay doors. Polished chrome die-cast zinc. Strike sold separate 88.485 Flush strike (depicted)

88.486 Offset strike 3/4" offset (not depicted)

88.130 Latch for up lay doors
For flush up to 1/2" inch offset only;
Strike included,

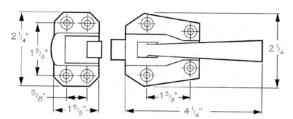
With padlock provision. **STAINLESS STEEL.**



88.131 Latch for overlay doors
For 5/8" up to 1 1/4" inch offset only;
Strike included,
With padlock provision
Stainless steel.

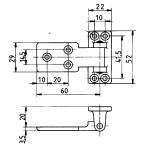


#88.130 Latch for overlay doors with $\frac{1}{2}$ inch offset; **stainless steel**, with padlock provision For flush and $\frac{1}{2}$ " offset applications #88.131 for $\frac{5}{8}$ " to $\frac{1}{4}$ " applications Base: $\frac{2}{4}$ " x $\frac{2}{4}$ " x $\frac{2}{4}$ ". Strike included



42.255 Off set hinge die-cast aluminum 29 x 60 mm; offset 20 mm (3/4 inch)





#42.255 door hinge 3/4" offset die-cast aluminum - sizes in mm.



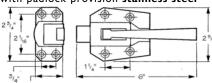
Overlay and Flush Door Latches with Slam Function in stainless steel

Page -2-8-2

Izerwaren Order numbers Toggle Devices and hatch fasteners Stainless steel and brass

• seawater resistant

88.163 Latch for up lay doors with ½ inch offset; Strike included, with padlock provision stainless steel



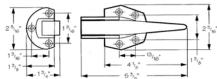
FULL SIZE LATCH 1/2 INCH OFFSET with padlock option



88.163 Latch for up lay doors with $\frac{1}{2}$ inch offset; **stainless steel**, with padlock provision Base 2 5/8" x 3" Strike included

FULL SIZE LATCH 1/2 INCH OFFSET AND FLUSH SETUP

88.066 Latch, toggle style, **stainless steel**88.067 Strike separate polished chrome
Adjustable 5/8 to 1 1/4 inch



Mechanism 88.066, strike 88.067

88.067S Strike for flush door application (custom made)

88.100 Latch, full size, for up lay doors; Stainless steel,
Available with offset:
3/8, 3/4, 1 5/8, 2 1/2 inch



Latch for up lay doors, stainless steel Strike separated

88.001 #88.001 Pin for back release (separate)



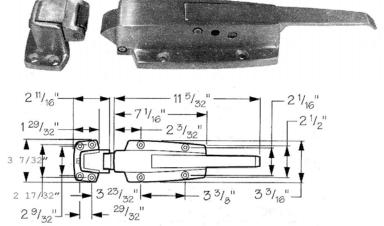
#88.066 Latch for up lay doors with ½ inch offset; **stainless steel**, with padlock provision Base 2 5/16 inch x 2 3/16 inch" Strike sold separate

#88.067 Strike for offset adjustable 5/8 x I 1/4 inch



Latch #88.066 with flush strike #88.067S. Stainless steel #88.067S Strike for flush application stainless steel

OVER SIZE LATCH FOR HEAVY DOORS 3/8; 3/4; I 5/8 & 2 I/2 INCH OFFSET



#88.100 Latch for up lay doors; stainless steel. Offset: 3/8, 3/4, 1 5/8, 2 1/2 inch. #88.001 Pin for back release (order separate)

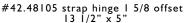
42.48105 Strap hinge I 5/8 offset
I 3 1/2" x 5"
Stainless steel
Specify LEFT OR RIGHT

42.48115 Strap hinge flush 10 3/8" x 4 1/4" Stainless steel

DETAILS SEE PAGE 4-2-3

FULL SIZE STAINLESS STEEL STRAP HINGES



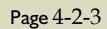




#42.48115 flush strap hinge 10 3/8" x 4 1/4"

Specify LEFT OR RIGHT

More sizes stainless steel strap hinges: See page 4-2-3



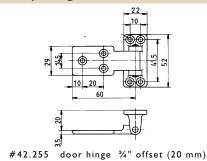



Off set and Flush Refrigerator / Strap Hinges

Izerwaren Order numbers Hatch hinges, brass and die cast aluminum and stainless steel

42.255

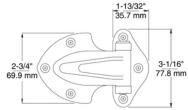
Hinge each, both handed Light duty Polished chrome plated dycast Offset: 3/4" ~ 20 mm Overall size: 60 x 52 mm





#42.255 Door Hinge 3/4" offset zinc dycast

42.40119 **Hinge** each, size: 3 1/2" x 3 1/16" Medium Duty Available in flush mounting or offset. Offset form 0 to 1 1/8" offset Polished Chrome Dycast

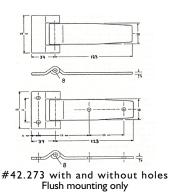


#42.40119; Size: 3 1/2" x 3 1/16" Medium Duty Available in flush mounting or offset. Offset from 0 to 1 1/8" offset



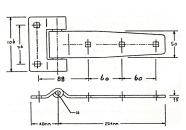
#42.40119 size: 3 1/2" x 3 1/16" Polished chrome diecast

42.273 Hinge each, size: 4 inch leaf; Heavy Duty Flush mounting only SATIN STAINLESS STEEL



#42.273; size: 4 inch; Heavy Duty Available in flush mounting only SATIN STAINLESS STEEL

42.7294 Hinge each, size: 8 1/4 inch leaf; Heavy Duty Flush mounting only SATIN STAINLESS STEEL

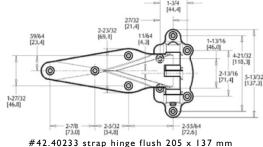


#42.7294 with and without holes Flush mounting only



#42.7294; size: 9 3/4 inch; Heavy Duty Available in flush mounting only SATIN STAINLESS STEEL

Hinges strap hinge flush 205 x 137 mm 8 1/8" x 5 13/32" 42.40233 Chrome Plated Brass



#42.40233 strap hinge flush 205 x 137 mm 8 1/8" x 5 13/32"



#42.40233 strap hinge flush 205 x 137 mm 8 1/8" x 5 13/32" Polished Chrome Plated Brass



Izerwaren Order numbers Thumb turn latch 316 stainless steel Seawater resistant

MARINE THUMB-LATCH FOR CABINET DOORS

29.612 Thumb-turn latch for refrigerators and cabinets Latch 43mm or 1 3/4" diameter Strike included 13 mm high or 1/2" high Plate: 3.8 mm or 316 Stainless Steel







#29.612 Latch 43mm or 1 3/4" diameter Strike included 13 mm or 1/2" high

29.641 Latch 56 mm or 2-1/4 Diameter Strike included 15 mm or 9/16" high Plate 4.5 mm or 3/16" thick







#29.641 Latch 56 mm or 2-1/4 Diameter Strike included 15 mm or 9/16" high

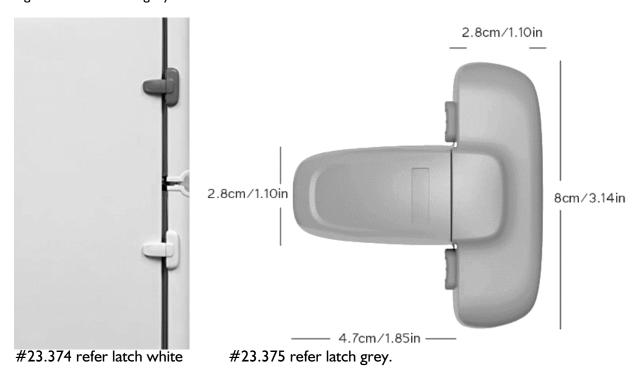




numbers

REFRIGERATOR DOOR LATCH

23.374 Refrigerator door latch white23.375 Refrigerator door latch grey



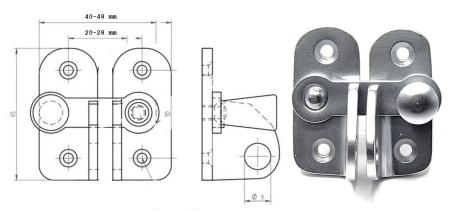




Push buttons simultaneously Two finger operation







#23.5502 RIGHT HAND DEPICTED door catch with cam - also for refrigerators. (see below) Lockable with padlock. #23.5501 LEFT HAND door catch with cam.

Sizes: 40 x 45 mm; I 13/16" x 1 3/4" high x 1 1/8" stand off. Lateral Play: 5/16" or 8 mm. Satin chrome plated brass



#23.5671 Door Latch 110 mm wide x 84 mm high. Projects 27 mm 1 1/16"; 4 5/8 x 3 5/8 x 1 1/16 inch With threaded knob to lock down the latch for refrigerators. Satin Stainless Steel.

Showing Details Refrigerator Door Installation:



#23.5501 Door Latch Brass Satin Chrome



#23.5671 Door Latch Satin Stainless Steel



Full size refrigerator latches showing on page 2-8-1